



ENVIRONMENTAL PRODUCT DECLARATION

IN ACCORDANCE WITH EN 15804+A2 & ISO 14025 / ISO 21930



EPD HUB, EPDHUB-0110

Publishing date 31 August 2022, last updated date 31 August 2022, valid until 31 August 2027

Created with One Click LCA







GENERAL INFORMATION

MANUFACTURER

Manufacturer	Areco Profiles AB
Address	Vinkelgatan 13, SE 211 24 Malmö
Contact details	info@areco.se
Website	https://www.arecoprofiles.se/en/

EPD STANDARDS, SCOPE AND VERIFICATION

Program operator	EPD Hub, hub@epdhub.com
Reference standard	EN 15804+A2:2019 and ISO 14025
PCR	EPD Hub Core PCR version 1.0, 1 Feb 2022
Sector	Construction product
Category of EPD	Third party verified EPD
Scope of the EPD	Cradle to gate with options A4, A5 & modules C1-C4, D
EPD author	Eva Strandberg, Areco Profiles AB
EPD verification	Independent verification of this EPD and data, according to ISO 14025: ☐ Internal certification ☑ External verification
EPD verifier	E.A as an authorized verifier acting for EPD Hub

The manufacturer has the sole ownership, liability, and responsibility for the EPD. EPDs within the same product category but from different programs may not be comparable. EPDs of construction products may not be comparable if they do not comply with EN 15804 and if they are not compared in a building context.

PRODUCT

Product name	Areco C-Z Purlin
Additional labels	C-Balk, Z-Balk
Product reference	
Place of production	Malmö, Sweden
Period for data	Calendar year 2021
Averaging in EPD	Multiple products
Variation in GWP-fossil for A1-A3	-1%, +4 %

ENVIRONMENTAL DATA SUMMARY

Declared unit	kg
Declared unit mass	1 kg
GWP-fossil, A1-A3 (kgCO2e)	3,28
GWP-total, A1-A3 (kgCO2e)	3,28
Secondary material, inputs (%)	1,64E ¹
Secondary material, outputs (%)	1E²
Total energy use, A1-A3 (kWh)	1,12E ¹
Total water use, A1-A3 (m3e)	3,95E ⁻²





PRODUCT AND MANUFACTURER

ABOUT THE MANUFACTURER

Areco Profiles is today one of the leading players in the sheet metal industry. Areco's business activities are mainly aimed at the construction industry with a comprehensive range of building components in sheet metal for residential and commercial properties.

PRODUCT DESCRIPTION

Areco C-/Z-Purlins combine light weight with strength in roofs and facades. Their high suppport-capacity enables an increased distance between the cores.

Areco C-/Z Purlins are designed to fit the most common dimensions of insulations and on request the mounting bolt can be pre-punched during production.

Areco C-/ Z-Purlins are available in galvanized S350 quality and in thicknesses 1,20 / 1,50 / 2,00 and 2,50 mm.

Further information can be found at https://www.arecoprofiles.se/en/.

PRODUCT RAW MATERIAL MAIN COMPOSITION

Raw material category	Amount, mass- %	Material origin
Metals	100	Global
Minerals	0	-
Fossil materials	0	-
Bio-based materials	0	-

BIOGENIC CARBON CONTENT

Product's biogenic carbon content at the factory gate

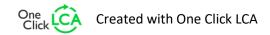
Biogenic carbon content in product, kg C	0
Biogenic carbon content in packaging, kg C	0

FUNCTIONAL UNIT AND SERVICE LIFE

Declared unit	kg
Mass per declared unit	1 kg
Functional unit	
Reference service life	>50

SUBSTANCES, REACH - VERY HIGH CONCERN

The product does not contain any REACH SVHC substances in amounts greater than 0,1 % (1000 ppm).







PRODUCT LIFE-CYCLE

SYSTEM BOUNDARY

This EPD covers the life-cycle modules listed in the following table.

	rodu			mbly age	Use stage End of life stage								age	s	Beyond the system boundaries			
A1	A2	А3	A4	A5	B1	B2	В3	B4	B5	В6	B7	C1	C2	С3	C4		D	
x	х	x	х	х	MND	MND	MND	MND	MND	MND	MND	x	x	x	x	x		
Raw materials	Transport	Manufacturing	Transport	Assembly	Use	Maintenance	Repair	Replacement	Refurbishment	Operational energy use	Operational water use	Deconstr./demol.	Transport	Waste processing	Disposal	Reuse	Recovery	Recycling

Modules not declared = MND. Modules not relevant = MNR.

MANUFACTURING AND PACKAGING (A1-A3)

The environmental impacts considered for the product stage cover the manufacturing of raw materials used in the production as well as packaging materials and other ancillary materials. Also, fuels used by machines, and handling of waste formed in the production processes at the manufacturing facilities are included in this stage. The study also considers the material losses occurring during the manufacturing processes as well as losses during electricity transmission.

Areco Purlins are cold rolled at our production facility in Malmö. The raw material is galvanized steel according to EN 10346, transported mainly by train or ship. Production is powered and heated by electricity and gemerates no other emissions neither to air nor water. The purlins are delivered strapped together without any packaging.

TRANSPORT AND INSTALLATION (A4-A5)

Transportation impacts occurred from final products delivery to construction site (A4) cover fuel direct exhaust emissions, environmental impacts of fuel production, as well as related infrastructure emissions.

Average distance of transportation from production plant to building site is assumed as 600 km which is the distance from the production site to Stockholm. All deliveries are made by lorry. Vehicle capacity utilization factor is assumed to be 1 which means full load. In reality, it may vary but as role of transportation emissions in total results is small, the variety in load is assumed to be negligible. Empty returns are not taken into account as it is assumed that return trip is used by the transportation company to serve the needs of other clients.

Energy consumption at installation is assumed to be the same as for demolition, see Product end of life. No waste is generated during installation since there is no packaging and products are tailor made.

PRODUCT USE AND MAINTENANCE (B1-B7)

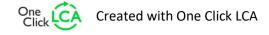
This EPD does not cover the use phase.

Air, soil, and water impacts during the use phase have not been studied.

PRODUCT END OF LIFE (C1-C4, D)

Energy consumption of a demolition process is on average 10kWh/m2 (Bozdag, Ö & Seçer, M. 2007). The average mass of a reinforced concrete building is about 1000 kg/m2. Therefore, energy consumption during demolition is 0,01 kWh/kg. A conservative assumption has been made that the energy consumed during demolition of a steel building is the same as that of a concrete building. The source of energy is diesel fuel used by work machines.

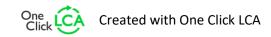
It is assumed that 100% of the waste is collected (C1). Distance for transportation to treatment is assumed as 50 km and the transportation







method is assumed to be lorry (C2). 99% of the steel is assumed to be recycled (C3). Global recycling rate is 95% based on World Steel Association, 2020 but since the purlins are custom made and bolted into the construction, no losses are necessary. Due to the recycling process the end-of-life product is converted into a recycled steel (D).



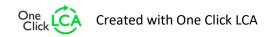




MANUFACTURING PROCESS











LIFE-CYCLE ASSESSMENT

CUT-OFF CRITERIA

The study does not exclude any modules or processes which are stated mandatory in the reference standard and the applied PCR. The study does not exclude any hazardous materials or substances. The study includes all major raw material and energy consumption. All inputs and outputs of the unit processes, for which data is available for, are included in the calculation. There is no neglected unit process more than 1% of total mass or energy flows. The module specific total neglected input and output flows also do not exceed 5% of energy usage or mass.

ALLOCATION, ESTIMATES AND ASSUMPTIONS

Allocation is required if some material, energy, and waste data cannot be measured separately for the product under investigation. All allocations are done as per the reference standards and the applied PCR. In this study, allocation has been done in the following ways:

Data type	Allocation
Raw materials	No allocation
Packaging materials	Not applicable
Ancillary materials	Allocated by mass or volume
Manufacturing energy and waste	Allocated by mass or volume


AVERAGES AND VARIABILITY

Type of average	Multiple products
Averaging method	Averaged by shares of total mass
Variation in GWP-fossil for A1-A3	-1%, +4 %

The EPD shows an average value for the different material thicknesses. Thinner material has more surface per kg product. The larger galvanized surface gives a higher GWP fossil per kg product while thicker material has a smaller GWP fossil per kg.

LCA SOFTWARE AND BIBLIOGRAPHY

This EPD has been created using One Click LCA EPD Generator. The LCA and EPD have been prepared according to the reference standards and ISO 14040/14044. Ecoinvent and One Click LCA databases were used as sources of environmental data.







ENVIRONMENTAL IMPACT DATA

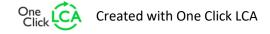
CORE ENVIRONMENTAL IMPACT INDICATORS – EN 15804+A2, PEF

Impact category	Unit	A1	A2	А3	A1-A3	A4	A5	B1	B2	В3	B4	B5	В6	В7	C1	C2	С3	C4	D
GWP – total ¹⁾	kg CO₂e	3,21E0	6,37E-2	7,13E-3	3,28E0	9,92E-2	3,3E-3	MND	3,3E-3	8,17E-3	2,31E-2	5,28E-5	-1,13E0						
GWP – fossil	kg CO₂e	3,21E0	6,34E-2	6,94E-3	3,28E0	1E-1	3,3E-3	MND	3,3E-3	8,17E-3	2,44E-2	5,27E-5	-1,14E0						
GWP – biogenic	kg CO₂e	3,76E-3	2,15E-4	4,76E-5	4,03E-3	5,34E-5	9,17E-7	MND	9,17E-7	4,39E-6	-1,4E-3	1,04E-7	8,47E-3						
GWP – LULUC	kg CO₂e	2,1E-3	6,26E-5	1,4E-4	2,31E-3	3,55E-5	2,79E-7	MND	2,79E-7	2,95E-6	2,77E-5	1,56E-8	3,16E-5						
Ozone depletion pot.	kg CFC-11e	1,91E-7	1,05E-8	2,05E-9	2,03E-7	2,27E-8	7,12E-10	MND	7,12E-10	1,86E-9	3,51E-9	2,17E-11	-3,03E-8						
Acidification potential	mol H⁺e	3,83E-2	8,07E-4	6,17E-5	3,91E-2	4,08E-4	3,45E-5	MND	3,45E-5	2,34E-5	2,96E-4	5E-7	-4,4E-3						
EP-freshwater ²⁾	kg Pe	1,91E-4	1,8E-6	2,36E-7	1,93E-4	8,37E-7	1,33E-8	MND	1,33E-8	6,95E-8	1,69E-6	6,36E-10	-4,58E-5						
EP-marine	kg Ne	3,87E-3	2,22E-4	2,22E-5	4,11E-3	1,21E-4	1,52E-5	MND	1,52E-5	4,66E-6	6,54E-5	1,72E-7	-8,67E-4						
EP-terrestrial	mol Ne	1,34E-1	2,46E-3	2,49E-4	1,37E-1	1,34E-3	1,67E-4	MND	1,67E-4	5,2E-5	7,58E-4	1,9E-6	-9,17E-3						
POCP ("smog") ³⁾	kg NMVOCe	1,54E-2	6,67E-4	6,79E-5	1,61E-2	4,11E-4	4,59E-5	MND	4,59E-5	1,99E-5	2,07E-4	5,51E-7	-5,99E-3						
ADP-minerals & metals ⁴⁾	kg Sbe	3,53E-3	7,17E-7	1,13E-7	3,54E-3	2,7E-6	5,03E-9	MND	5,03E-9	2,25E-7	1,35E-6	4,81E-10	-1,13E-6						
ADP-fossil resources	MJ	3,55E1	9,05E-1	3,17E-1	3,68E1	1,51E0	4,54E-2	MND	4,54E-2	1,23E-1	3,38E-1	1,47E-3	-8,42E0						
Water use ⁵⁾	m³e depr.	1,92E0	7,06E-3	3,49E-3	1,93E0	4,85E-3	8,46E-5	MND	8,46E-5	4,04E-4	4,8E-3	6,81E-5	-1,62E-1						

USE OF NATURAL RESOURCES

Impact category	Unit	A1	A2	А3	A1-A3	A4	A5	B1	B2	В3	B4	B5	В6	В7	C1	C2	С3	C4	D
Renew. PER as energy ⁸⁾	MJ	3,4E0	5,18E-2	1,22E-1	3,57E0	2,13E-2	2,45E-4	MND	2,45E-4	1,77E-3	5,31E-2	1,19E-5	1,12E-1						
Renew. PER as material	MJ	0E0	0E0	0E0	0E0	0E0	0E0	MND	0E0	0E0	0E0	0E0	0E0						
Total use of renew. PER	MJ	3,4E0	5,18E-2	1,22E-1	3,57E0	2,13E-2	2,45E-4	MND	2,45E-4	1,77E-3	5,31E-2	1,19E-5	1,12E-1						
Non-re. PER as energy	MJ	3,55E1	9,05E-1	3,17E-1	3,68E1	1,51E0	4,54E-2	MND	4,54E-2	1,23E-1	3,38E-1	1,47E-3	-8,42E0						
Non-re. PER as material	MJ	0E0	0E0	0E0	0E0	0E0	0E0	MND	0E0	0E0	0E0	0E0	0E0						
Total use of non-re. PER	MJ	3,55E1	9,05E-1	3,17E-1	3,68E1	1,51E0	4,54E-2	MND	4,54E-2	1,23E-1	3,38E-1	1,47E-3	-8,42E0						
Secondary materials	kg	1,64E-1	0E0	3,82E-7	1,64E-1	0E0	0E0	MND	0E0	0E0	0E0	0E0	5,34E-1						
Renew. secondary fuels	MJ	0E0	0E0	0E0	0E0	0E0	0E0	MND	0E0	0E0	0E0	0E0	0E0						
Non-ren. secondary fuels	MJ	0E0	OEO	0E0	0E0	0E0	0E0	MND	0E0	0E0	0E0	0E0	OEO						
Use of net fresh water	m³	3,92E-2	2,42E-4	7,5E-5	3,95E-2	2,58E-4	4,01E-6	MND	4,01E-6	2,13E-5	1,38E-4	1,61E-6	-7,57E-3						

8) PER = Primary energy resources.





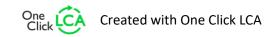


END OF LIFE – WASTE

Impact category	Unit	A1	A2	A3	A1-A3	A4	A5	B1	B2	В3	B4	B5	В6	B7	C1	C2	C3	C4	D
Hazardous waste	kg	1,03E0	2,87E-3	3,35E-4	1,04E0	1,53E-3	4,88E-5	MND	4,88E-5	1,27E-4	0E0	1,37E-6	-1,37E-1						
Non-hazardous waste	kg	1,04E1	9,14E-2	1,04E-2	1,05E1	1,05E-1	5,22E-4	MND	5,22E-4	8,75E-3	0E0	1E-2	-1,54E0						
Radioactive waste	kg	7,76E-5	5,69E-6	3,96E-6	8,72E-5	1,03E-5	3,18E-7	MND	3,18E-7	8,46E-7	0E0	9,74E-9	6,17E-6						

END OF LIFE – OUTPUT FLOWS

Impact category	Unit	A1	A2	А3	A1-A3	A4	A5	B1	B2	В3	B4	B5	В6	В7	C1	C2	С3	C4	D
Components for re-use	kg	0E0	0E0	0E0	0E0	0E0	0E0	MND	0E0	0E0	0E0	0E0	0E0						
Materials for recycling	kg	0E0	0E0	2,66E-2	2,66E-2	0E0	0E0	MND	0E0	0E0	9,9E-1	0E0	0E0						
Materials for energy rec	kg	0E0	0E0	3E-5	3E-5	0E0	0E0	MND	0E0	0E0	0E0	0E0	0E0						
Exported energy	MJ	0E0	0E0	0E0	0E0	0E0	0E0	MND	0E0	0E0	0E0	0E0	0E0						

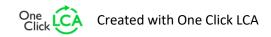






ENVIRONMENTAL IMPACTS – EN 15804+A1, CML / ISO 21930

Impact category	Unit	A1	A2	A3	A1-A3	A4	A5	B1	B2	В3	B4	B5	B6	B7	C1	C2	C3	C4	D
Global Warming Pot.	kg CO₂e	3,09E0	6,26E-2	7,01E-3	3,16E0	9,92E-2	3,27E-3	MND	3,27E-3	8,1E-3	2,4E-2	5,17E-5	-1,09E0						
Ozone depletion Pot.	kg CFC-11e	1,75E-7	8,71E-9	2,49E-9	1,87E-7	1,81E-8	5,63E-10	MND	5,63E-10	1,48E-9	2,98E-9	1,72E-11	-2,69E-8						
Acidification	kg SO₂e	1,7E-2	6,29E-4	2,09E-5	1,77E-2	2,01E-4	4,87E-6	MND	4,87E-6	1,65E-5	1,84E-4	2,08E-7	-3,45E-3						
Eutrophication	kg PO ₄ ³e	8,23E-3	1,3E-4	8,57E-6	8,36E-3	4,12E-5	8,57E-7	MND	8,57E-7	3,41E-6	7,51E-5	4,03E-8	-1,91E-3						
POCP ("smog")	kg C ₂ H ₄ e	1,68E-3	2,02E-5	1,28E-6	1,7E-3	1,32E-5	5,01E-7	MND	5,01E-7	9,86E-7	8,63E-6	1,53E-8	-8,94E-4						
ADP-elements	kg Sbe	3,53E-3	7,17E-7	1,13E-7	3,54E-3	2,7E-6	5,03E-9	MND	5,03E-9	2,25E-7	1,35E-6	4,81E-10	-1,13E-6						
ADP-fossil	MJ	3,55E1	9,05E-1	3,17E-1	3,68E1	1,51E0	4,54E-2	MND	4,54E-2	1,23E-1	3,38E-1	1,47E-3	-8,42E0						







VERIFICATION STATEMENT

VERIFICATION PROCESS FOR THIS EPD

This EPD has been verified in accordance with ISO 14025 by an independent, third-party verifier by reviewing results, documents and compliancy with reference standard, ISO 14025 and ISO 14040/14044, following the process and checklists of the program operator for:

- This Environmental Product Declaration
- The Life-Cycle Assessment used in this EPD
- The digital background data for this EPD

Why does verification transparency matter? Read more online This EPD has been generated by One Click LCA EPD generator, which has been verified and approved by the EPD Hub.

THIRD-PARTY VERIFICATION STATEMENT

I hereby confirm that, following detailed examination, I have not established any relevant deviations by the studied Environmental Product Declaration (EPD), its LCA and project report, in terms of the data collected and used in the LCA calculations, the way the LCA-based calculations have been carried out, the presentation of environmental data in the EPD, and other additional environmental information, as present with respect to the procedural and methodological requirements in ISO 14025:2010 and reference standard.

I confirm that the company-specific data has been examined as regards plausibility and consistency; the declaration owner is responsible for its factual integrity and legal compliance.

I confirm that I have sufficient knowledge and experience of construction products, this specific product category, the construction industry, relevant standards, and the geographical area of the EPD to carry out this verification.

I confirm my independence in my role as verifier; I have not been involved in the execution of the LCA or in the development of the declaration and have no conflicts of interest regarding this verification.

Elma Avdyli as an authorized verifier acting for EPD Hub Limited 31.08.2022



